

# Combi oven

Project Item Quantity FCSI section Date\_

Convotherm maxx pro easyTouch

**6.20** 

7 slide rails

- Gas
- Boiler
- Right-hinged door





#### **Key Features**

- Advanced Closed System+ (ACS+) cooking methods: Steam, combi-steam, hot air
- Advanced Closed System+ (ACS+) with extra functions:
  - Crisp&Tasty 5 moisture-removal settings
  - BakePro 5 levels of traditional baking
  - HumidityPro 5 humidity settings
  - Controllable fan 5 speed settings
- easyTouch 10" TFT high-resolution glass touch display (capacitive)
- ConvoClean+ fully automatic cleaning system with eco, regular and express modes with optional single-dose dispensing
- HygieniCare
- WiFi and Ethernet port (LAN)
- TriColor indicator ring indicates the current operating status
- Steam generated by high-performance boiler outside the cooking chamber
- LED illumination for cooking chamber
- Triple-glazed right-hinged unit door

#### Standard features

- Cooking methods:
  - O Steam (86-266°F) with guaranteed steam saturation
  - Combi-steam (86-482°F) with automatic humidity adjustment
  - O Hot air (86-482°F) with optimized heat transfer
- easyTouch user interface controls:
  - 10" TFT high-resolution glass touch display (capacitive)
  - Smooth-action, quick-reacting scrolling function
- Climate Management
  - Advanced Closed System+ (ACS+), HumidityPro, Crisp&Tasty
- **Quality Management** 
  - Airflow Management, BakePro, multi-point core temperature probe, preheat and cool-down function
- **Production Management** 
  - Automatic cooking with Press&Go with up to 399 profiles
  - Integrated cookbook with 7 different categories
  - TrayTimer load management for different products simultaneously
  - TrayView load management for automatic cooking of different products using Press&Go
  - Favorites management
  - 0 HACCP data storage
  - USB port
  - ecoCooking energy saving function
  - LT cooking (low-temperature cooking) / Delta-T cooking
  - Cook&Hold cooking and keeping food warm in a single
  - Auto Start
  - Rethermalization+: versatile multi-mode rethermalization function

#### Standard features

- Cleaning Management:
  - ConvoClean+: Fully automatic cleaning system
  - Quick access to individually created and stored cleaning
  - Cleaning Scheduler
- HygieniCare:
  - Hygienic Steam Function
  - Hygienic handles
  - SteamDisinfect
- - Triple-glazed right-hinged unit door with safety lock, sure-shut function, venting position, and LEDs for illuminating the cooking chamber
  - Steam generated by boiler
  - Adjustable feet with adjustment range between 4 inches and 5
  - Multi-point core temperature probe
  - Integrated recoil hand shower











# **Options**

#### **Accessories**

# Convotherm maxx pro easyTouch

**6.20** 

7 slide rails

- Gas
- Boiler
- Right-hinged door





#### **Key Features**

- Advanced Closed System+ (ACS+) cooking methods: Steam, combi-steam, hot air
- Advanced Closed System+ (ACS+) with extra functions:
  - Crisp&Tasty 5 moisture-removal settings
  - BakePro 5 levels of traditional baking
  - HumidityPro 5 humidity settings
  - Controllable fan 5 speed settings
- easyTouch 10" TFT high-resolution glass touch display (capacitive)
- ConvoClean+ fully automatic cleaning system with eco, regular and express modes – with optional single-dose dispensing
- HygieniCare
- WiFi and Ethernet port (LAN)
- TriColor indicator ring indicates the current operating status
- Steam generated by high-performance boiler outside the cooking chamber
- LED illumination for cooking chamber
- Triple-glazed right-hinged unit door

#### **Options**

- Triple-glazed disappearing door more space and added safety (see page 3)
- Quality Management:
  - ConvoSmoke built in food-smoking (HotSmoke)
  - ${}^{\bigcirc} \quad \text{ConvoGrill with grease management function} \\$
- Steam and vapor removal built-in condenser
- Corrections package
- Available in various voltages
- Sous-vide probe, external connection
- Core temperature probe, external connection (internal core probe standard)

#### Accessories

- WiFi and ethernet (LAN) enabled to connect to network solution from Welbilt for updating and monitoring appliances from anywhere
- Signal Tower
- Racks
- Banquet system (optionally as a package or individually): Plate rack, mobile shelf rack, transport trolley, thermal cover
- Stacking stands
- Equipment stands in various sizes and designs

# Accessories and services by partners

- Cleaning chemicals for the fully automatic ConvoClean+ cleaning system (multiple-dose and single-dose dispensing)
- Water filtration and reverse osmosis systems and replacement filters
- Installation services available details in AutoQuotes availability may vary by region
- Cooking, baking, and roasting cookware

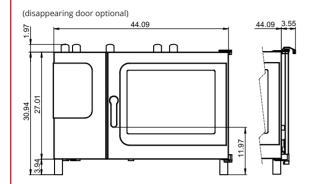


### **Dimensions**

# Weights

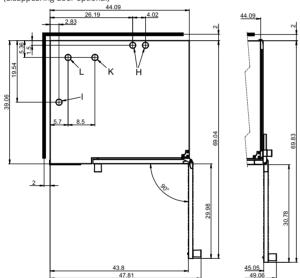
#### **Views**

#### Front view



### View from above with wall clearances

(disappearing door optional)



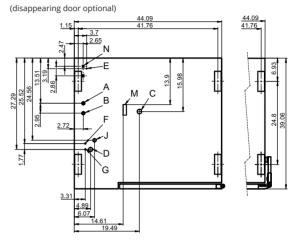
# Installation requirements

Max. absolute appliance inclination during operation*	max. 2° (3.5%)
Clearance from heat sources	min. 20 "
Recommended clearance for servicing on the left side of the unit	min. 20 "

\* Adjustable appliance feet as standard.

The combi oven must be easily accessible on three sides in order to ensure accessibility for cleaning. Alternatively, use a  $6^{\prime\prime}$  foot, available upon request.

# Connection points, bottom of unit



- A Water connection (for boiler)
- B Water connection (for cleaning, recoil hand shower)
- C Drain connection (2" I. D.)
- D Electrical connection
- E Equipotential bonding
- F Rinse-aid connection
- G Cleaning-agent connection
- H Air vent (2" I. D.)
- I Dry air intake (2" I. D.)
- J Gas connection
- K Convection burner exhaust outlet (2" I.D.)
- L Boiler burner exhaust outlet (2" I.D.)
- M Safety overflow 3.2" x 1"
- N Ethernet connection RJ45

# Dimensions and weights

Dimensions including packaging	
Width x height x depth	53.7" x 41.3" x 45.7"
Weight	
Net weight without options* / accessories	359 lbs
Packaging weight	77 lbs
Safety clearances**	
Rear	2 "
Right (right-hinged door)	2 "
Right (disappearing door pushed back)	5 "
Left (see installation requirements)	2 "
Top***	39"

<sup>\*</sup> Max. weight of options: 33 lbs.

<sup>\*\*</sup> Required for the unit to work properly.

<sup>\*\*\*</sup> Depends on the type of exhaust system and the ceiling's characteristics.



# **Capacity**

# **Electrical specifications**

## Gas

# Loading capacity

Max. number of food containers	
[Unit has 7slide rails; rail spacing 2.68" max.]	
Steam table pans (12"x20"x1")	14
Steam table pans (12"x20"x2.5")	12
Wire shelves, full size (20"x26")	7
Sheet pans, full size (18"x26")*	6
Sheet pans, half size (13"x18")*	12
Frying baskets, half size (12"x20")	14
Plates (optional plate rack)	27
Max. loading weight	
Per combi oven	132 lbs
Per shelf level	33 lbs

<sup>\*</sup> Wire shelves required.

# Gas specifications

Type of gas	Natural gas, propane
Gas connection	1/2" NPT
Flow pressure	
Natural gas	7 (5.5 to 14)" WC
Propane	11 (11 to 14)" WC
Propane Heat output	11 (11 to 14)" WC For Natural gas, propane
· ·	, ,

NOTICE: Only one burner comes on at a time.

# Electrical supply

120V 1PH 60Hz *	
Rated power consumption	0.6 kW
Rated current	7.5 A
Power supply wire gauge	14 AWG
Conductor insulation rating	194°F / 90 °C

<sup>\*</sup> Prepared for connection to an energy optimizing system.

Electrical supply must be connected to dedicated permanent supply line. Any Ground fault or residual current protection must be rated at least 20mA. Do not connect to residential GFI receptacles as they will cause nuisance trips of the device.



#### Water

#### **Emissions**

#### Water connection

Water supply Water supply Two hoses 1/2" inner diameter with one side 3/4" GHT-F to 3/4" BST The unit is designed for a permanent hookup to the water supply that uses a connecting hose with a minimum diameter of 1/2". Flow pressure 22 - 87 psi / 1.5 - 6 bar Drain Drain version Naturally ventilated pipe to open pan or drain/channel 2" inside diameter (comes elbow-Type shaped as standard)

#### **Emissions**

Heat loss	
Latent	3100 BTU/h
Sensible	4800 BTU/h
Drain temperature	max. 140°F / 60°C
Decibel rating	max. 70 dBA

### Water quality

Slope for drainpipe

Water connection A\* for boiler,

Water connection B\* for cleaning, recoil hand shower

water

min. 3.5% (2°)

TDS 70 - 360 ppm

Hardness\*\* 70 - 360 ppm (4 - 21 gpg)

pH value 6.5 - 8.5 Cl- (chloride) max. 60 ppm Cl<sub>2</sub> (free chlorine) max. 0.2 ppm SO<sub>4</sub><sup>2-</sup> (sulfate) max. 150 ppm Fe (iron) max. 0.1 ppm SiO<sub>2</sub> (silica) max. 13 ppm NH<sub>2</sub>Cl (monochloramine) max. 0.2 ppm max. 104°F / max. 40°C Temperature

NOTICE: The owner/operator/purchaser must ensure that the water quality requirements are met. Otherwise the unit warranty is void.

# Water consumption

Water connections A, B

Average consumption for cooking\*\* 1.9 gph
Required flow rate 4.0 gpm

NOTICE: See connection positions diagram, p. 2.

<sup>\*</sup> Please refer to the connection points diagram, p. 2.

<sup>\*\*</sup> Even if the limits are adhered to, deposits of minerals that do not cause hardness may occur in certain cases. Any measures used to prevent this must be clarified with Technical Support.

<sup>\*\*</sup> Incl. water required for cooling the wastewater.





#### **ACCESSORIES**

(For more detailed information, please refer to the Accessories brochure.)

# Stacking kit

Combinations allowed 6.20 on 6.20 6.20 on 10.20

If combining two gas units

Select the "stacking kit for Convotherm 4 gas units"

If combining one electrical unit and one gas unit in a stacking kit  $% \left( 1\right) =\left( 1\right) \left( 1\right)$ 

Select the "stacking kit for Convotherm 4 electrical units" if:

Bottom combi oven EB/ES
Top combi oven GB/GS

Select the "stacking kit for Convotherm 4 gas units" if:

Bottom combi oven GB/GS
Top combi oven EB/ES

# Equipment stand

Standard support surface height 26.38"

